6 Arts, Design, Entertainment, Sports, and Media Occupations in Chicago-Naperville-Elgin, IL-IN-WI

Contents

Vhat is Emsi Data?	_
Peport Parameters	
xecutive Summary	}
obs 4	
Compensation \ldots	
ob Posting Activity	
Demographics	
Occupational Programs	ŀ

What is Emsi Data?

Emsi data is a hybrid dataset derived from official government sources such as the US Census Bureau, Bureau of Economic Analysis, and Bureau of Labor Statistics. Leveraging the unique strengths of each source, our data modeling team creates an authoritative dataset that captures more than 99% of all workers in the United States. This core offering is then enriched with data from online social profiles, resumés, and job postings to give you a complete view of the workforce.

Emsi data is frequently cited in major publications such as The Atlantic, Forbes, Harvard Business Review, The New York Times, The Wall Street Journal, and USA Today.

"Atlantic **Forbes**

Harvard **Business** Ehe New Hork Eimes





Report Parameters

6 Occupations

27-3023 News Analysts, Reporters, and Journalists	27-3041 Editors
27-3031 Public Relations Specialists	27-3043 Writers and Authors
27-3042 Technical Writers	27-3099 Media and Communication Workers, All
	Other

1 MSA

16980 Chicago-Naperville-Elgin, IL-IN-WI

Class of Worker

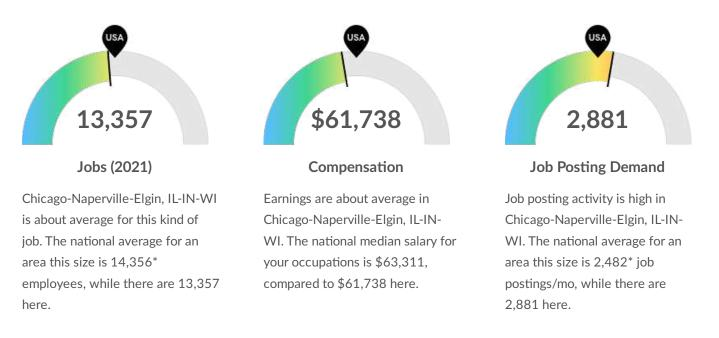
QCEW Employees

The information in this report pertains to the chosen occupations and geographical area.

.IPEmsi Occupation Overview

Executive Summary

Aggressive Job Posting Demand Over an Average Supply of Regional Jobs



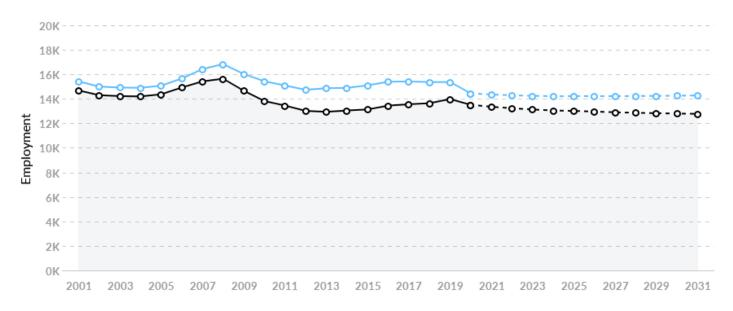
*National average values are derived by taking the national value for your occupations and scaling it down to account for the difference in overall workforce size between the nation and Chicago-Naperville-Elgin, IL-IN-WI. In other words, the values represent the national average adjusted for region size.

.IPEmsi Occupation Overview

Jobs

Regional Employment Is About Equal to the National Average

An average area of this size typically has 14,356* jobs, while there are 13,357 here.



Region	2021 Jobs	2026 Jobs	Change	% Change
 Chicago-Naperville-Elgin, IL-IN-WI 	13,357	12,960	-397	-3.0%
 National Average 	14,356	14,217	-139	-1.0%

*National average values are derived by taking the national value for your occupations and scaling it down to account for the difference in overall workforce size between the nation and Chicago-Naperville-Elgin, IL-IN-WI. In other words, the values represent the national average adjusted for region size.

.II Emsi Occupation Overview

Regional Breakdown



County	2021 Jobs
Cook County, IL	9,467
DuPage County, IL	1,518
Lake County, IL	725
Will County, IL	442
Lake County, IN	375

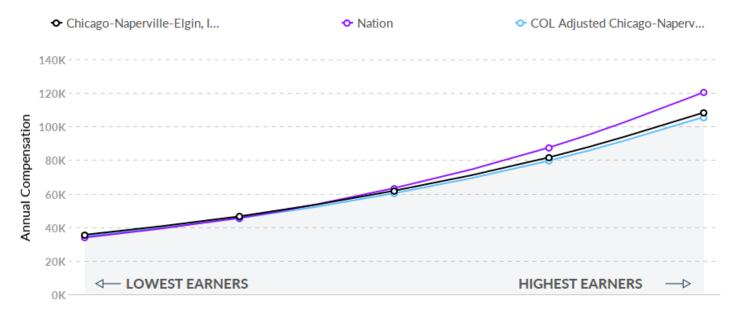
Most Jobs are Found in the Newspaper, Periodical, Book, and Directory Publishers Industry Sector

	Industry	% of Occupation in Industry (2021)
	 Newspaper, Periodical, Book, and Directory Publishers 	15.2%
	• Advertising, Public Relations, and Related Services	13.4%
	 Business, Professional, Labor, Political, and Similar Organizations 	7.8%
	 Management, Scientific, and Technical Consulting Services 	5.5%
	Other Information Services	5.4%
	Colleges, Universities, and Professional Schools	3.6%
	• Other	49.0%

Compensation

Regional Compensation Is 2% Lower Than National Compensation







Job Posting Activity



11,069 Unique Job Postings

The number of unique postings for this job from Jan 2021 to Sep 2021.



2,974 Employers Competing

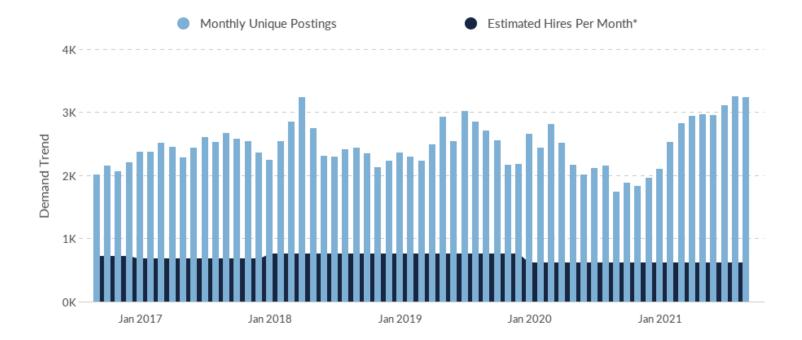
All employers in the region who posted for this job from Jan 2021 to Sep 2021.



29 Day Median Duration

Posting duration is the same as what's typical in the region.

.I Emsi Occupation Overview

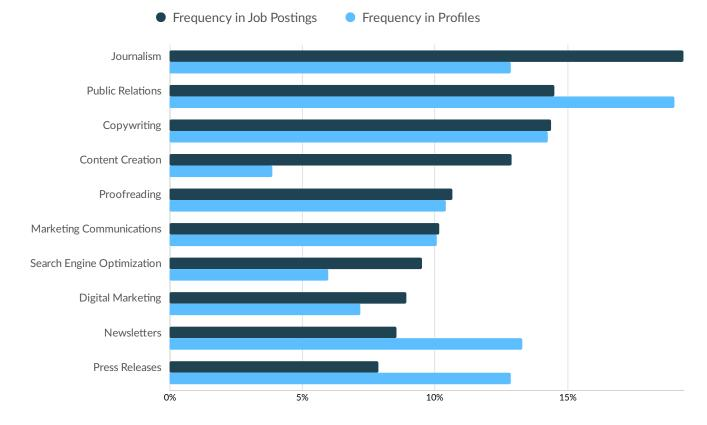


Occupation	Avg Monthly Postings (Jan 2021 - Sep 2021)	Avg Monthly Hires (Jan 2021 - Sep 2021)
Public Relations Specialists	1,779	289
Technical Writers	430	66
Editors	257	136
Writers and Authors	277	68
News Analysts, Reporters, and Journalists	134	33
Media and Communication Workers, All Other	3	23

*A hire is reported by the Quarterly Workforce Indicators when an individual's Social Security Number appears on a company's payroll and was not there the quarter before. Emsi hires are calculated using a combination of Emsi jobs data, information on separation rates from the Bureau of Labor Statistics (BLS), and industry-based hires data from the Census Bureau.

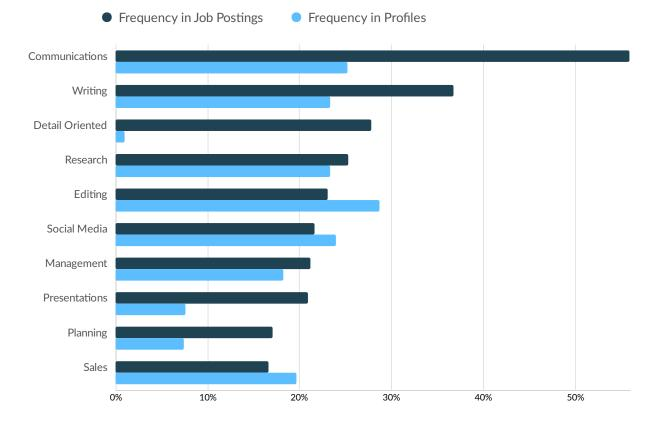
Top Companies	Unique Postings	Top Job Titles	Unique Postings
AbbVie Inc.	137	Copywriters	521
Oracle Corporation	113	Technical Writers	380
Publicis Groupe	110	Marketing Coordinators	253
The University of Chicago	107	Communications Specialists	230
Creative Circle LLC	73	Content Writers	226
MarketingCrossing	72	Medical Writers	148
Big Shoes Network Inc	61	Social Media Specialists	143
JPMorgan Chase & Co.	59	Marketing Specialists	107
Aquent LLC	58	Social Media Coordinators	100
Allstate Corporation	50	Communications Coordinators	86

Top Hard Skills



13%
19%
14%
4%
10%
10%
6%
7%
13%
13%

Top Common Skills

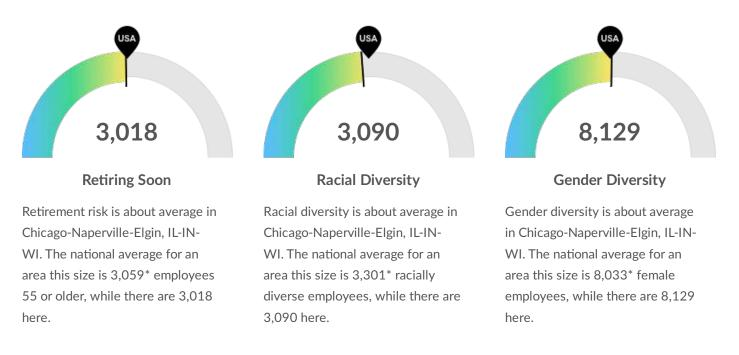


Skills	Postings	% of Total Postings	Profiles	% of Total Profiles
Communications	6,193	56%	11,049	25%
Writing	4,068	37%	10,221	23%
Detail Oriented	3,083	28%	441	1%
Research	2,809	25%	10,226	23%
Editing	2,558	23%	12,559	29%
Social Media	2,398	22%	10,505	24%
Management	2,352	21%	7,973	18%
Presentations	2,321	21%	3,329	8%
Planning	1,890	17%	3,240	7%
Sales	1,839	17%	8,620	20%

.I Emsi Occupation Overview

Demographics

Retirement Risk Is About Average, While Overall Diversity Is About Average



*National average values are derived by taking the national value for your occupations and scaling it down to account for the difference in overall workforce size between the nation and Chicago-Naperville-Elgin, IL-IN-WI. In other words, the values represent the national average adjusted for region size.

Occupation Age Breakdown

		% of Jobs	Jobs
	• 14-18	0.2%	22
	• 19-24	8.1%	1,100
	• 25-34	28.7%	3,877
	• 35-44	22.3%	3,014
	4 5-54	18.4%	2,484
	55-64	15.8%	2,135
	65+	6.5%	884

.II Emsi Occupation Overview

Occupation Race/Ethnicity Breakdown

		% of Jobs	Jobs
	• White	77.1%	10,424
	Hispanic or Latino	8.3%	1,119
	Black or African American	7.7%	1,039
	• Asian	5.5%	737
	Two or More Races	1.3%	178
	American Indian or Alaska Native	0.1%	13
	Native Hawaiian or Other Pacific Islander	0.0%	4

Occupation Gender Breakdown

	% of Jobs	Jobs
Males	39.8%	5,385
Females	60.2%	8,129

.I Emsi Occupation Overview

Occupational Programs



44 Programs

Of the programs that can train for this job, 44 have produced completions in the last 5 years.



8,503 Completions (2020)

The completions from all regional institutions for all degree types.



1,256 Openings (2020)

The average number of openings for an occupation in the region is 593.

CIP Code	Top Programs	Completions (2020)
52.1401	Marketing/Marketing Management, General	1,467
45.1001	Political Science and Government, General	937
23.0101	English Language and Literature, General	863
09.0101	Speech Communication and Rhetoric	812
51.2201	Public Health, General	710
09.0401	Journalism	436
51.0701	Health/Health Care Administration/Management	416
09.0701	Radio and Television	392
09.0999	Public Relations, Advertising, and Applied Communication,	303 💼
50.0501	Drama and Dramatics/Theatre Arts, General	249

.II Emsi Occupation Overview

Top Schools	Completions (2020)
Northwestern University	1,457
DePaul University	981
Loyola University Chicago	735
University of Illinois Chicago	658
Northern Illinois University	641
Benedictine University	462
Columbia College Chicago	321
University of Chicago	270
Northeastern Illinois University	223
Purdue University Northwest	192

Appendix A - Data Sources and Calculations

Location Quotient

Location quotient (LQ) is a way of quantifying how concentrated a particular industry, cluster, occupation, or demographic group is in a region as compared to the nation. It can reveal what makes a particular region unique in comparison to the national average.

Occupation Data

Emsi occupation employment data are based on final Emsi industry data and final Emsi staffing patterns. Wage estimates are based on Occupational Employment Statistics (QCEW and Non-QCEW Employees classes of worker) and the American Community Survey (Self-Employed and Extended Proprietors). Occupational wage estimates are also affected by county-level Emsi earnings by industry.

Staffing Patterns Data

The staffing pattern data in this report are compiled from several sources using a specialized process. For QCEW and Non-QCEW Employees classes of worker, sources include Occupational Employment Statistics, the National Industry-Occupation Employment Matrix, and the American Community Survey. For the Self-Employed and Extended Proprietors classes of worker, the primary source is the American Community Survey, with a small amount of information from Occupational Employment Statistics.

Cost of Living Data

Emsi's cost of living data is based on the Cost of Living Index published by the Council for Community and Economic Research (C2ER).

Emsi Job Postings

Job postings are collected from various sources and processed/enriched to provide information such as standardized company name, occupation, skills, and geography.

Institution Data

The institution data in this report is taken directly from the national IPEDS database published by the U.S. Department of Education's National Center for Education Statistics.